General Certificate of Education June 2008 Advanced Level Examination



# MATHEMATICS Unit Mechanics 4

**MM04** 

Thursday 12 June 2008 9.00 am to 10.30 am

#### For this paper you must have:

- an 8-page answer book
- the blue AQA booklet of formulae and statistical tables.

You may use a graphics calculator.

Time allowed: 1 hour 30 minutes

## **Instructions**

- Use black ink or black ball-point pen. Pencil should only be used for drawing.
- Write the information required on the front of your answer book. The *Examining Body* for this paper is AQA. The *Paper Reference* is MM04.
- Answer all questions.
- Show all necessary working; otherwise marks for method may be lost.
- The **final** answer to questions requiring the use of calculators should be given to three significant figures, unless stated otherwise.
- Take  $g = 9.8 \text{ m s}^{-2}$ , unless stated otherwise.

### **Information**

- The maximum mark for this paper is 75.
- The marks for questions are shown in brackets.

#### Advice

• Unless stated otherwise, you may quote formulae, without proof, from the booklet.

P1439/Jun08/MM04 6/6/6/ MM04

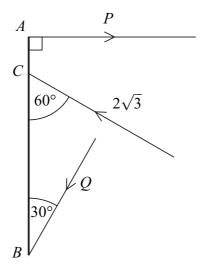
## Answer all questions.

1 A light rod AB has length 5 metres and the point C on the rod is 1 metre from A. The rod is on a smooth horizontal table and is acted upon by three horizontal forces of magnitude P, Q and  $2\sqrt{3}$  newtons.

The force of magnitude P acts at A, at right angles to the rod.

The force of magnitude  $2\sqrt{3}$  acts at C, at an angle of  $60^{\circ}$  to the rod.

The force of magnitude Q acts at B, at an angle of  $30^{\circ}$  to the rod, as shown in the diagram.



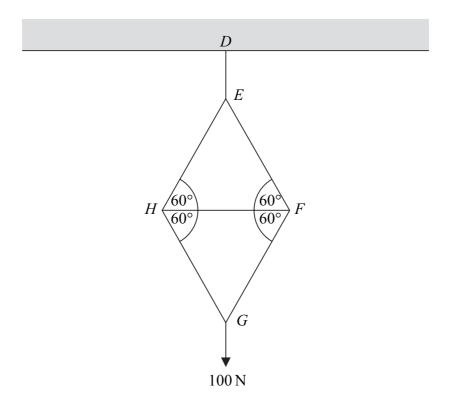
The three forces are equivalent to a couple.

(a) Show that Q = 2 and find the value of P. (5 marks)

(b) Determine the magnitude of the couple. (3 marks)

(c) State the sense of the couple. (1 mark)

2 A framework *EFGH* consists of five identical light rods, *EF*, *EH*, *FG*, *GH* and *FH*, which are smoothly jointed at *E*, *F*, *G* and *H*. Each of the rods *EF*, *EH*, *FG* and *GH* makes an angle of 60° with the rod *FH*. The framework is suspended from a fixed point *D* by a string *DE*. The rod *FH* is horizontal, and *G* is vertically below *D*. A force of 100 N is applied vertically at *G*. The system, as shown in the diagram, is in equilibrium.



- (a) State the magnitude of the force in the string DE, giving a reason for your answer. (2 marks)
- (b) Explain why the forces in the rods *EF*, *EH*, *FG* and *GH* must be of equal magnitude.

  (2 marks)
- (c) Find the magnitude of the forces in each of the rods EF, EH, FG and GH. (2 marks)
- (d) Find the magnitude of the force in the rod FH. (3 marks)
- (e) State which of the five rods could be replaced by ropes, giving reasons for your answers. (2 marks)

3 A light rod has its ends at the points A(2,3,5) and B(4,6,-1). A force **F** acts at B, where

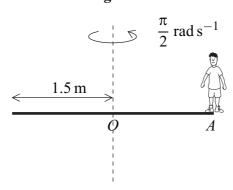
$$\mathbf{F} = 2\mathbf{i} - \mathbf{j} + 4\mathbf{k}$$

- (a) Find  $\overrightarrow{AB}$ . (1 mark)
- (b) Find the moment of  $\mathbf{F}$  about the point A. (3 marks)
- (c) Show that the magnitude of this moment is  $10\sqrt{5}$ . (2 marks)
- (d) Hence, or otherwise, find the acute angle between **F** and the rod, giving your answer to the nearest degree. (4 marks)

- 4 (a) Prove, using integration, that the moment of inertia of a uniform circular disc, of mass m and radius r, about an axis through its centre and perpendicular to the plane of the disc is  $\frac{1}{2}mr^2$ . (5 marks)
  - (b) A roundabout in a playground can be modelled as a uniform circular disc of mass 200 kg and radius 1.5 m. The roundabout can rotate freely in a horizontal plane about a vertical axis through its centre *O*.

The roundabout is rotating at  $\frac{\pi}{2}$  radians per second, with Dominic, a child of mass 25 kg, standing at a point A on the edge, as shown in **Figure 1**.

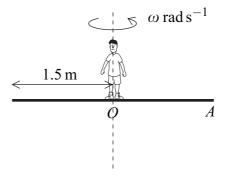
Figure 1



Assume that Dominic can be modelled as a particle.

- (i) Show that the moment of inertia of the system about the vertical axis through O shown in **Figure 1** is  $281.25 \text{ kg m}^2$ . (3 marks)
- (ii) Dominic then walks to the centre O, as shown in **Figure 2**. The angular speed of the roundabout changes from  $\frac{\pi}{2}$  radians per second to  $\omega$  radians per second.

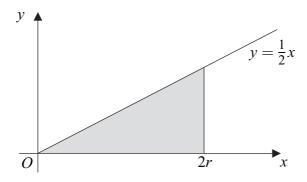
Figure 2



Explain why the total angular momentum of the system remains constant as Dominic walks from A to O. (1 mark)

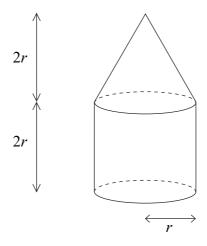
(iii) Find the value of  $\omega$ . (4 marks)

5 The region bounded by the line  $y = \frac{1}{2}x$ , the x-axis and the line x = 2r is shown in the diagram.



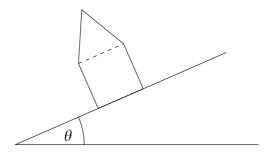
This region is rotated about the x-axis to form a uniform solid cone of height 2r and radius r.

- (a) Show, using integration, that the centre of mass of the cone is at a distance of  $\frac{3r}{2}$  from the origin.
- (b) A rocket consists of two parts. The lower part of the rocket may be modelled as a uniform solid cylinder with radius r, height 2r and density  $\rho$ . The upper part of the rocket may be modelled as a uniform solid cone of radius r, height 2r and density  $k\rho$ , as shown in the diagram.



(i) Show that the centre of mass of the rocket is at a distance of  $\left(\frac{6+5k}{6+2k}\right)r$  from the base of the rocket. (5 marks)

(ii) The rocket is now placed on a rough plane, which is inclined at an angle of  $\theta$  to the horizontal, where  $\tan \theta = \frac{2}{3}$ .

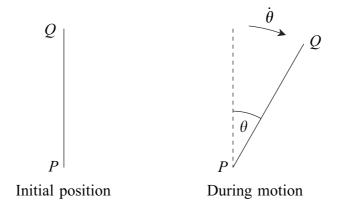


Given that the rocket does **not** slide and is just on the point of toppling, find the value of k. (5 marks)

Turn over for the next question

6 A uniform rod PQ, of mass m and length 6a, is free to rotate in a vertical plane about a fixed horizontal axis through P. Initially, the rod is at rest with Q vertically above P.

The rod is slightly disturbed from its initial position. In the subsequent motion, it makes an angle  $\theta$  with the upward vertical at time t.



- (a) (i) Show that the moment of inertia of the rod about the axis through P is  $12ma^2$ . (1 mark)
  - (ii) Show that  $\dot{\theta}^2 = \frac{g}{2a}(1 \cos \theta)$ . (4 marks)
  - (iii) Hence, or otherwise, determine an expression for  $\ddot{\theta}$  in terms of a, g and  $\theta$ .

    (2 marks)
- (b) Find, in terms of m, g and  $\theta$ , the force at P which the axis exerts on the rod:
  - (i) in the direction PQ; (4 marks)
  - (ii) perpendicular to PQ. (3 marks)
- (c) Determine the magnitude of the force exerted by the axis on the rod when Q is vertically below P. (3 marks)

## END OF QUESTIONS