



SYLLABUS

Cambridge IGCSE®

Cambridge International Certificate*

Chemistry

0620

For examination in June and November 2014

^{*}This syllabus is accredited for use in England, Wales and Northern Ireland as a Cambridge International Level 1/Level 2 Certificate.

University of Cambridge International Examinations retains the copyright on all its publications. Registered Centres are permitted to copy material from this booklet for their own internal use. However, we cannot give permission to Centres to photocopy any material that is acknowledged to a third party even for internal use within a Centre.
© University of Cambridge International Examinations 2011
® IGCSE is the registered trademark of University of Cambridge International Examinations.

Contents

1.	Introduction	2
	 1.1 Why choose Cambridge? 1.2 Why choose Cambridge IGCSE? 1.3 Why choose Cambridge IGCSE Chemistry? 1.4 Cambridge International Certificate of Education (ICE) 1.5 Schools in England, Wales and Northern Ireland 1.6 How can I find out more? 	
2.	Assessment at a glance	5
3.	Syllabus aims and objectives 3.1 Aims 3.2 Assessment objectives 3.3 Scheme of assessment 3.4 Weightings 3.5 Conventions (e.g. signs, symbols, terminology and nomenclature)	7
4.	Curriculum content	12
5.	Practical assessment 5.1 Paper 4: Coursework 5.2 Paper 5: Practical Test 5.3 Paper 6: Alternative to Practical	25
6.	Appendix A 6.1 Grade descriptions 6.2 The Periodic Table of the Elements 6.3 Notes for use in qualitative analysis 6.4 Safety in the laboratory 6.5 Glossary of terms used in science papers 6.6 Mathematical requirements 6.7 Forms	33
7.	Appendix B: Additional information	45
8.	Appendix C: Additional information – Cambridge International Level 1/Level 2	
	Certificates	47

1. Introduction

1.1 Why choose Cambridge?

University of Cambridge International Examinations is the world's largest provider of international education programmes and qualifications for 5 to 19 year olds. We are part of the University of Cambridge, trusted for excellence in education. Our qualifications are recognised by the world's universities and employers.

Recognition

Every year, thousands of learners gain the Cambridge qualifications they need to enter the world's universities.

Cambridge IGCSE® (International General Certificate of Secondary Education) is internationally recognised by schools, universities and employers as equivalent to UK GCSE. Learn more at **www.cie.org.uk/recognition**

Excellence in education

We understand education. We work with over 9000 schools in over 160 countries who offer our programmes and qualifications. Understanding learners' needs around the world means listening carefully to our community of schools, and we are pleased that 98% of Cambridge schools say they would recommend us to other schools.

Our mission is to provide excellence in education, and our vision is that Cambridge learners become confident, responsible, innovative and engaged.

Cambridge programmes and qualifications help Cambridge learners to become:

- confident in working with information and ideas their own and those of others
- responsible for themselves, responsive to and respectful of others
- **innovative** and equipped for new and future challenges
- **engaged** intellectually and socially, ready to make a difference.

Support in the classroom

We provide a world-class support service for Cambridge teachers and exams officers. We offer a wide range of teacher materials to Cambridge schools, plus teacher training (online and face-to-face), expert advice and learner-support materials. Exams officers can trust in reliable, efficient administration of exams entry and excellent, personal support from our customer services. Learn more at **www.cie.org.uk/teachers**

Not-for-profit, part of the University of Cambridge

We are a part of Cambridge Assessment, a department of the University of Cambridge and a not-for-profit organisation.

We invest constantly in research and development to improve our programmes and qualifications.

1.2 Why choose Cambridge IGCSE?

Cambridge IGCSE helps your school improve learners' performance. Learners develop not only knowledge and understanding, but also skills in creative thinking, enquiry and problem solving, helping them to perform well and prepare for the next stage of their education.

Cambridge IGCSE is the world's most popular international curriculum for 14 to 16 year olds, leading to globally recognised and valued Cambridge IGCSE qualifications. It is part of the Cambridge Secondary 2 stage.

Schools worldwide have helped develop Cambridge IGCSE, which provides an excellent preparation for Cambridge International AS and A Levels, Cambridge Pre-U, Cambridge AICE (Advanced International Certificate of Education) and other education programmes, such as the US Advanced Placement Program and the International Baccalaureate Diploma. Cambridge IGCSE incorporates the best in international education for learners at this level. It develops in line with changing needs, and we update and extend it regularly.

1.3 Why choose Cambridge IGCSE Chemistry?

Cambridge IGCSE Chemistry is accepted by universities and employers as proof of essential chemistry knowledge and ability. As well as a subject focus, the chemistry syllabus enables students to:

- better understand the technological world in which they live, and take an informed interest in science and scientific developments
- · learn about the basic principles of Chemistry through a mix of theoretical and practical studies
- develop an understanding of the scientific skills essential for further study at Cambridge International A Level, skills which are useful in everyday life
- learn how science is studied and practised, and become aware that the results of scientific research can have both good and bad effects on individuals, communities and the environment.

1.4 Cambridge International Certificate of Education (ICE)

Cambridge ICE is the group award of Cambridge IGCSE. It gives schools the opportunity to benefit from offering a broad and balanced curriculum by recognising the achievements of learners who pass examinations in at least seven subjects. Learners draw subjects from five subject groups, including two languages, and one subject from each of the other subject groups. The seventh subject can be taken from any of the five subject groups.

Chemistry falls into Group III, Science.

Learn more about Cambridge IGCSE and Cambridge ICE at www.cie.org.uk/cambridgesecondary2

1.5 Schools in England, Wales and Northern Ireland

This Cambridge IGCSE is approved for regulation in England, Wales and Northern Ireland. It appears on the Register of Regulated Qualifications **http://register.ofqual.gov.uk** as a Cambridge International Level 1/Level 2 Certificate. There is more information for schools in England, Wales and Northern Ireland in Appendix C to this syllabus.

School and college performance tables

Cambridge IGCSEs which are approved by Ofqual are eligible for inclusion in school and college performance tables.

For up-to-date information on the performance tables, including the list of qualifications which count towards the English Baccalaureate, please go to the Department for Education website (**www.education.gov.uk/performancetables**). All approved Cambridge IGCSEs are listed as Cambridge International Level 1/Level 2 Certificates.

1.6 How can I find out more?

If you are already a Cambridge school

You can make entries for this qualification through your usual channels. If you have any questions, please contact us at **international@cie.org.uk**

If you are not yet a Cambridge school

Learn about the benefits of becoming a Cambridge school at **www.cie.org.uk/startcambridge**. Email us at **international@cie.org.uk** to find out how your organisation can become a Cambridge school.

2. Assessment at a glance

Cambridge IGCSE Chemistry candidates are awarded grades ranging from A* to G.

Candidates expected to achieve grades D, E, F or G, study the Core Curriculum only and are eligible for grades C to G.

Candidates expected to achieve grade C or higher should study the Extended Curriculum, which comprises the Core and Supplement Curriculums; these candidates are eligible for all grades from A* to G.

All candidates must enter for **three** papers.

All candidates take:				
Paper 1 Multiple choice question paper weighted at 30% of total available marks			4	5 minutes
and either:		or:		
Core theory paper			Paper 3 1 hour 15 minutes Extended theory paper weighted at 50% of total available marks	
and either:	or:		or:	
Paper 4 Coursework weighted at 20% of total available marks	Paper 5 1 ho Practical Test weighted at 20% available marks		Paper 6 Alternative to Practic weighted at 20% of available marks	-

Availability

This syllabus is examined in the May/June examination series and the October/November examination series.

This syllabus is available to private candidates.

Combining this with other syllabuses

Candidates can combine this syllabus in an examination series with any other Cambridge syllabus, except:

- syllabuses with the same title at the same level
- 0652 Cambridge IGCSE Physical Science
- 0653 Cambridge IGCSE Combined Science
- 0654 Cambridge IGCSE Co-ordinated Sciences (Double Award)
- 5129 Cambridge O Level Combined Science

Please note that Cambridge IGCSE, Cambridge International Level 1/Level 2 Certificates and Cambridge O Level syllabuses are at the same level.

3. Syllabus aims and objectives

3.1 Aims

The aims of the syllabus listed below describe the educational purposes of this examination. The aims of the syllabus are the same for all students and are not listed in order of priority.

The aims are:

- 1. to provide a worthwhile educational experience for all candidates, through well-designed studies of experimental and practical science, whether or not they go on to study science beyond this level
- 2. to enable candidates to acquire sufficient understanding and knowledge to
 - become confident citizens in a technological world, able to take an informed interest in scientific matters
 - recognise both the usefulness and the limitations of scientific method, and appreciate its applicability in other disciplines and in everyday life
 - be suitably prepared for studies beyond Cambridge IGCSE in pure sciences, in applied sciences or in science-dependent vocational courses
- 3. to develop abilities and skills that
 - are relevant to the study and practice of Chemistry
 - are useful in everyday life
 - encourage efficient and safe practice
 - encourage effective communication
- 4. to develop attitudes relevant to Chemistry such as
 - concern for accuracy and precision
 - objectivity
 - integrity
 - enquiry
 - initiative
 - inventiveness
- 5. to stimulate interest in the environment and caring for it
- 6. to promote an awareness that
 - scientific theories and methods have developed, and continue to do so, as a result of co-operative activities of groups and individuals
 - the study and practice of science are subject to social, economic, technological, ethical and cultural influences and limitations
 - the applications of science may be both beneficial and detrimental to the individual, the community and the environment
 - science transcends national boundaries and that the language of science, correctly and rigorously applied, is universal.

3.2 Assessment objectives

The three assessment objectives in Cambridge IGCSE Chemistry are:

- A Knowledge with understanding
- B Handling information and problem solving
- C Experimental skills and investigations

A description of each assessment objective follows.

A: Knowledge with understanding

Students should be able to demonstrate knowledge and understanding in relation to:

- 1. scientific phenomena, facts, laws, definitions, concepts and theories
- 2. scientific vocabulary, terminology and conventions (including symbols, quantities and units)
- 3. scientific instruments and apparatus, including techniques of operation and aspects of safety
- 4. scientific quantities and their determination
- 5. scientific and technological applications with their social, economic and environmental implications.

Curriculum content defines the factual material that candidates may be required to recall and explain.

Candidates will also be asked questions which require them to apply this material to unfamiliar contexts and to apply knowledge from one area of the syllabus to knowledge of a different syllabus area.

Questions testing these objectives will often begin with one of the following words: *define, state, describe, explain* or *outline* (see Glossary of Terms).

B: Handling information and problem solving

Students should be able, in words or using other written forms of presentation (i.e. symbolic, graphical and numerical), to:

- 1. locate, select, organise and present information from a variety of sources
- 2. translate information from one form to another
- 3. manipulate numerical and other data
- 4. use information to identify patterns, report trends and draw inferences
- 5. present reasoned explanations for phenomena, patterns and relationships
- 6. make predictions and hypotheses
- 7. solve problems, including some of a quantitative nature.

Questions testing these skills may be based on information that is unfamiliar to candidates, requiring them to apply the principles and concepts from the syllabus to a new situation, in a logical, deductive way.

Questions testing these skills will often begin with one of the following words: *predict, suggest, calculate* or *determine*. (See the Glossary of Terms.)

C: Experimental skills and investigations

Students should be able to:

- 1. know how to use techniques, apparatus and materials (including following a sequence of instructions where appropriate)
- 2. make and record observations, measurements and estimates
- 3. interpret and evaluate experimental observations and data
- 4. plan investigations, evaluate methods and suggest possible improvements (including the selection of techniques, apparatus and materials).

3.3 Scheme of assessment

All candidates must enter for three papers: Paper 1; either Paper 2 or Paper 3; and one from Papers 4, 5 or 6.

Candidates who have only studied the Core curriculum, or who are expected to achieve a grade D or below, should normally be entered for Paper 2.

Candidates who have studied the Extended curriculum, and who are expected to achieve a grade C or above, should be entered for Paper 3.

All candidates must take a practical paper, chosen from: Paper 4 (Coursework), Paper 5 (Practical Test), or Paper 6 (Alternative to Practical).

All candidates take

Paper 1 45 minutes

A multiple-choice paper consisting of 40 items of the four-choice type.

This paper will test skills mainly in Assessment Objectives A and B.

Questions will be based on the Core curriculum and will be of a difficulty appropriate to grades C to G. This paper will be weighted at 30% of the final total available marks.

and either:		or:	
Paper 2 1 hour 15 minutes Written paper consisting of short-answer and structured questions. Questions will be based on the Core curriculum and will be of a difficulty appropriate to grades C to G. Questions will test skills mainly in Assessment Objectives A and B.		Paper 3 1 hour 15 minutes Written paper consisting of short-answer and structured questions. Questions will be based on the Extended curriculum and will be of a difficulty appropriate to the higher grades. Questions will test skills mainly in Assessment Objectives A and B. A quarter of the marks available will be based on Core material and the remainder on the Supplement.	
80 marks This paper will be weighted at 50% of the final total available marks.		80 marks This paper will be weighted at 50% of the final total available marks.	
and either:	or:		or:
Paper 4* Coursework School-based assessment of practical skills.**	Paper 5* 1 hour 15 minutes Practical Test Questions covering experimental and observational skills. weighted at 20% of the final		Paper 6* Alternative to Practical Written paper designed to test familiarity with laboratory based procedures.
weighted at 20% of the final total available marks			weighted at 20% of the final total available marks

- * This component tests appropriate skills in Assessment Objective C. Candidates will not be required to use knowledge outside the Core curriculum.
- ** Teachers may not undertake school-based assessment without the written approval of Cambridge. This is only given to teachers who satisfy Cambridge requirements concerning moderation and who have undergone special training in assessment. Cambridge offers schools in-service training in the form of occasional face-to-face courses held in countries where there is a need, and also through the Coursework Training Handbook, available from Cambridge Publications.

3.4 Weightings

Assessment objective	Approximate weighting
A: Knowledge with understanding	50% (not more than 25% recall)
B: Handling information and problem solving	30%
C: Experimental skills and investigations	20%

Teachers should take note that there is an equal weighting of 50% for skills (including handling information, problem solving, practical, experimental and investigative skills) and for knowledge and understanding. Teachers' schemes of work and the sequence of learning activities should reflect this balance, so that the aims of the syllabus may be met, and the candidates fully prepared for the assessment.

Assessment objective	Paper 1 (marks)	Papers 2 or 3 (marks)	Papers 4, 5 or 6 (marks)	Whole assessment (%)
A: Knowledge with understanding	25–30	48–52	0	47–54
B: Handling information and problem solving	10–15	28–32	0	26–33
C: Experimental skills and investigations	0	0	40	20

3.5 Conventions (e.g. signs, symbols, terminology and nomenclature)

Syllabuses and question papers conform with generally accepted international practice. In particular, the following documents, published in the UK, should be used as guidelines:

Reports produced by the Association for Science Education (ASE):

SI Units, Signs, Symbols and Abbreviations (1981)

Chemical Nomenclature, Symbols and Terminology for use in School Science (1985)

Signs, Symbols and Systematics: The ASE Companion to 16–19 Science (2000).

Litre/dm³

To avoid any confusion concerning the symbol for litre, dm^3 will be used in place of l or litre.

4. Curriculum content

The Curriculum content below is a guide to the areas on which candidates are assessed.

It is important that, throughout this course, teachers should make candidates aware of the relevance of the concepts studied to everyday life, and to the natural and man-made worlds.

In particular, attention should be drawn to:

- the finite life of the world's resources and the need for recycling and conservation
- economic considerations in the chemical industry, such as the availability and cost of raw materials and energy
- the importance of chemicals in both industry and everyday life.

Specific content has been limited in order to encourage this approach, and to allow flexibility in the design of teaching programmes. Cambridge provides schemes of work, which can be found on the Cambridge Teacher Support website.

Candidates may follow the Core curriculum only **or** they may follow the Extended curriculum, which includes both the Core and the Supplement.

1. The particulate nature of matter

Core

- Describe the states of matter and explain their interconversion in terms of the kinetic particle theory
- Describe and explain diffusion
- Describe evidence for the movement of particles in gases and liquids (a treatment of Brownian motion is not required)

Supplement

 Describe dependence of rate of diffusion on molecular mass (treated qualitatively)

2. Experimental techniques

2.1 Measurement

Core

 Name appropriate apparatus for the measurement of time, temperature, mass and volume, including burettes, pipettes and measuring cylinders

2.2 (a) Criteria of purity

Core

- Describe paper chromatography
- Interpret simple chromatograms
- Identify substances and assess their purity from melting point and boiling point information
- Understand the importance of purity in substances in everyday life, e.g. foodstuffs and drugs

- Interpret simple chromatograms, including the use of R_f values
- Outline how chromatography techniques can be applied to colourless substances by exposing chromatograms to substances called locating agents (knowledge of specific locating agents is not required)

2.2 (b) Methods of purification

Core

- Describe methods of purification by the use of a suitable solvent, filtration, crystallisation, distillation (including use of fractionating column). (Refer to the fractional distillation of crude oil in section 14.2 and products of fermentation in section 14.6.)
- Suggest suitable purification techniques, given information about the substances involved

3. Atoms, elements and compounds

3.1 Atomic structure and the Periodic Table

Core

- State the relative charges and approximate relative masses of protons, neutrons and electrons
- Define proton number and nucleon number
- Use proton number and the simple structure of atoms to explain the basis of the Periodic Table (see section 9), with special reference to the elements of proton number 1 to 20
- Define isotopes
- State the two types of isotopes as being radioactive and non-radioactive
- State one medical and one industrial use of radioactive isotopes
- Describe the build-up of electrons in 'shells' and understand the significance of the noble gas electronic structures and of valency electrons (the ideas of the distribution of electrons in s and p orbitals and in d block elements are **not** required.) (Note: a copy of the Periodic Table, as shown in the Appendix, will be available in Papers 1, 2 and 3)

3.2 Bonding: the structure of matter

Core

- Describe the differences between elements, mixtures and compounds, and between metals and non-metals
- Describe an alloy, such as brass, as a mixture of a metal with other elements

3.2 (a) lons and ionic bonds

Core

- Describe the formation of ions by electron loss or gain
- Describe the formation of ionic bonds between elements from Groups I and VII

- Describe the formation of ionic bonds between metallic and non-metallic elements
- Describe the lattice structure of ionic compounds as a regular arrangement of alternating positive and negative ions

3.2 (b) Molecules and covalent bonds

Core

- Describe the formation of single covalent bonds in H₂, Cl₂, H₂O, CH₄ and HCl as the sharing of pairs of electrons leading to the noble gas configuration
- Describe the differences in volatility, solubility and electrical conductivity between ionic and covalent compounds

Supplement

 Describe the electron arrangement in more complex covalent molecules such as N₂, C₂H₄, CH₃OH and CO₂

3.2 (c) Macromolecules

Core

- Describe the giant covalent structures of graphite and diamond
- Relate their structures to the use of graphite as a lubricant and of diamond in cutting

Supplement

- Describe the macromolecular structure of silicon(IV) oxide (silicon dioxide)
- Describe the similarity in properties between diamond and silicon(IV) oxide, related to their structures

3.2 (d) Metallic bonding

Supplement

 Describe metallic bonding as a lattice of positive ions in a 'sea of electrons' and use this to describe the electrical conductivity and malleability of metals

4. Stoichiometry

Core

- Use the symbols of the elements and write the formulae of simple compounds
- Deduce the formula of a simple compound from the relative numbers of atoms present
- Deduce the formula of a simple compound from a model or a diagrammatic representation
- Construct word equations and simple balanced chemical equations
- Define relative atomic mass, A,
- Define relative molecular mass, M_r, as the sum of the relative atomic masses (relative formula mass or M_r will be used for ionic compounds)
 (Calculations involving reacting masses in simple proportions may be set. Calculations will **not** involve the mole concept.)

- Determine the formula of an ionic compound from the charges on the ions present
- Construct equations with state symbols, including ionic equations
- Deduce the balanced equation for a chemical reaction, given relevant information

4.1 The mole concept

Supplement

- Define the *mole* and the *Avogadro* constant
- Use the molar gas volume, taken as 24 dm³ at room temperature and pressure
- Calculate stoichiometric reacting masses and volumes of gases and solutions, solution concentrations expressed in g/dm³ and mol/dm³. (Calculations involving the idea of limiting reactants may be set. Questions on the gas laws and the conversion of gaseous volumes to different temperatures and pressures will not be set.)
- Calculate empirical formulae and molecular formulae
- Calculate % yield and % purity

5. Electricity and chemistry

Core

- Describe the electrode products in the electrolysis of:
 - molten lead(II) bromide
 - concentrated hydrochloric acid
 - concentrated aqueous sodium chloride

 hetwoon inert electrodes (platinum or early)
 - between inert electrodes (platinum or carbon)
- State the general principle that metals or hydrogen are formed at the negative electrode (cathode), and that non-metals (other than hydrogen) are formed at the positive electrode (anode)
- Predict the products of the electrolysis of a specified binary compound in the molten state
- Describe the electroplating of metals
- Name the uses of electroplating
- Describe the reasons for the use of copper and (steel-cored) aluminium in cables, and why plastics and ceramics are used as insulators

Supplement

- Relate the products of electrolysis to the electrolyte and electrodes used, exemplified by the specific examples in the Core together with aqueous copper(II) sulfate using carbon electrodes and using copper electrodes (as used in the refining of copper)
- Describe electrolysis in terms of the ions present and reactions at the electrodes in the examples given
- Predict the products of electrolysis of a specified halide in dilute or concentrated aqueous solution
- Describe, in outline, the manufacture of
 - aluminium from pure aluminium oxide in molten cryolite
 - chlorine and sodium hydroxide from concentrated aqueous sodium chloride

(Starting materials and essential conditions should be given but not technical details or diagrams.)

6. Chemical energetics

6.1 Energetics of a reaction

Core

Describe the meaning of exothermic and endothermic reactions

Supplement

 Describe bond breaking as endothermic and bond forming as exothermic

6.2 Production of energy

Core

- Describe the production of heat energy by burning fuels
- Describe hydrogen as a fuel
- Describe radioactive isotopes, such as ²³⁵U, as a source of energy

Supplement

- Describe the production of electrical energy from simple cells, i.e. two electrodes in an electrolyte. (This should be linked with the reactivity series in section 10.2 and redox in section 7.3.)
- Describe the use of hydrogen as a potential fuel reacting with oxygen to generate electricity in a fuel cell (details of the construction and operation of a fuel cell are **not** required)

7. Chemical reactions

7.1 Rate (speed) of reaction

Core

- Describe the effect of concentration, particle size, catalysts (including enzymes) and temperature on the rate (speed) of reactions
- Describe a practical method for investigating the rate (speed) of a reaction involving gas evolution
- Describe the application of the above factors to the danger of explosive combustion with fine powders (e.g. flour mills) and gases (e.g. mines)

Note: Candidates should be encouraged to use the term *rate* rather than *speed*.

Supplement

- Devise a suitable method for investigating the effect of a given variable on the rate (speed) of a reaction
- Interpret data obtained from experiments concerned with rate (speed) of reaction
- Describe and explain the effects of temperature and concentration in terms of collisions between reacting particles
- Describe the role of light in photochemical reactions and the effect of light on the rate (speed) of these reactions
- Describe the use of silver salts in photography as a process of reduction of silver ions to silver; and photosynthesis as the reaction between carbon dioxide and water in the presence of chlorophyll and sunlight (energy) to produce glucose and oxygen

7.2 Reversible reactions

Core

 Describe the idea that some chemical reactions can be reversed by changing the reaction conditions (Limited to the effects of heat on hydrated salts. Concept of equilibrium is **not** required.) including hydrated copper(II) sulfate and hydrated cobalt(II) chloride.

- Predict the effect of changing the conditions (concentration, temperature and pressure) on other reversible reactions
- Concept of equilibrium

7.3 Redox

Core

 Define oxidation and reduction in terms of oxygen loss/gain. (Oxidation state limited to its use to name ions, e.g. iron(II), iron(III), copper(II), manganate(VII), dichromate(VI).)

Supplement

- Define *redox* in terms of electron transfer
- Identify redox reactions by changes in oxidation state and by the colour changes involved when using acidified potassium manganate(VII), and potassium iodide. (Recall of equations involving KMnO₄ is not required.)

8. Acids, bases and salts

8.1 The characteristic properties of acids and bases **Core**

- Describe the characteristic properties of acids as reactions with metals, bases, carbonates and effect on litmus
- Describe the characteristic properties of bases as reactions with acids and with ammonium salts and effect on litmus
- Describe neutrality and relative acidity and alkalinity in terms of pH (whole numbers only) measured using Universal Indicator paper
- Describe and explain the importance of controlling acidity in soil

Supplement

- Define acids and bases in terms of proton transfer, limited to aqueous solutions
- Describe the meaning of weak and strong acids and bases

8.2 Types of oxides

Core

 Classify oxides as either acidic or basic, related to metallic and non-metallic character

Supplement

Further classify other oxides as neutral or amphoteric

8.3 Preparation of salts

Core

 Describe the preparation, separation and purification of salts as examples of some of the techniques specified in section 2.2(b) and the reactions specified in section 8.1

- Describe the preparation of insoluble salts by precipitation
- Suggest a method of making a given salt from suitable starting material, given appropriate information

8.4 Identification of ions and gases

Core

Describe the following tests to identify:

aqueous cations:

aluminium, ammonium, calcium, copper(II), iron(II), iron(III) and zinc (using aqueous sodium hydroxide and aqueous ammonia as appropriate) (Formulae of complex ions are **not** required.)

anions:

carbonate (by reaction with dilute acid and then limewater), chloride (by reaction under acidic conditions with aqueous silver nitrate), iodide (by reaction under acidic conditions with aqueous silver nitrate), nitrate (by reduction with aluminium), sulfate (by reaction under acidic conditions with aqueous barium ions)

gases:

ammonia (using damp red litmus paper), carbon dioxide (using limewater), chlorine (using damp litmus paper), hydrogen (using lighted splint), oxygen (using a glowing splint).

9. The Periodic Table

Core

 Describe the Periodic Table as a method of classifying elements and its use to predict properties of elements

9.1 Periodic trends

Core

• Describe the change from metallic to non-metallic character across a period

Supplement

 Describe the relationship between Group number, number of valency electrons and metallic/non-metallic character

9.2 Group properties

Core

- Describe lithium, sodium and potassium in Group I as a collection of relatively soft metals showing a trend in melting point, density and reaction with water
- Predict the properties of other elements in Group I, given data, where appropriate
- Describe chlorine, bromine and iodine in Group VII as a collection of diatomic non-metals showing a trend in colour, and state their reaction with other halide ions
- Predict the properties of other elements in Group VII, given data where appropriate

Supplement

 Identify trends in other Groups, given information about the elements concerned

9.3 Transition elements

Core

 Describe the transition elements as a collection of metals having high densities, high melting points and forming coloured compounds, and which, as elements and compounds, often act as catalysts

9.4 Noble gases

Core

- Describe the noble gases as being unreactive
- Describe the uses of the noble gases in providing an inert atmosphere, i.e. argon in lamps, helium for filling balloons

10. Metals

10.1 Properties of metals

Core

- Describe the general physical and chemical properties of metals
- Explain why metals are often used in the form of alloys
- Identify representations of alloys from diagrams of structure

10.2 Reactivity series

Core

- Place in order of reactivity: potassium, sodium, calcium, magnesium, zinc, iron, (hydrogen) and copper, by reference to the reactions, if any, of the metals with
 - water or steam
 - dilute hydrochloric acid

and the reduction of their oxides with carbon

 Deduce an order of reactivity from a given set of experimental results

Supplement

- Describe the reactivity series as related to the tendency of a metal to form its positive ion, illustrated by its reaction, if any, with
 - the aqueous ions
 - the oxides

of the other listed metals

- Describe the action of heat on the hydroxides and nitrates of the listed metals
- Account for the apparent unreactivity of aluminium in terms of the oxide layer which adheres to the metal

10.3 (a) Extraction of metals

Core

- Describe the ease in obtaining metals from their ores by relating the elements to the reactivity series
- Describe the essential reactions in the extraction of iron from hematite
- Describe the conversion of iron into steel using basic oxides and oxygen

Supplement

- Describe in outline, the extraction of zinc from zinc blende
- Name the main ore of aluminium as bauxite (see section 5)

10.3 (b) Uses of metals

Core

- Name the uses of aluminium:
 - in the manufacture of aircraft because of its strength and low density
 - in food containers because of its resistance to corrosion
- Describe the idea of changing the properties of iron by the controlled use of additives to form steel alloys
- Name the uses of mild steel (car bodies and machinery) and stainless steel (chemical plant and cutlery)

Supplement

- Name the uses of zinc for galvanising and for making brass
- Name the uses of copper related to its properties (electrical wiring and in cooking utensils)

11. Air and water

Core

- Describe chemical tests for water using cobalt(II) chloride and copper(II) sulfate
- Describe, in outline, the treatment of the water supply in terms of filtration and chlorination
- Name some of the uses of water in industry and in the home
- Describe the composition of clean air as being approximately 79 % nitrogen, 20 % oxygen and the remainder as being a mixture of noble gases, water vapour and carbon dioxide
- Name the common pollutants in the air as being carbon monoxide, sulfur dioxide, oxides of nitrogen and lead compounds
- State the source of each of these pollutants:
 - carbon monoxide from the incomplete combustion of carbon-containing substances
 - sulfur dioxide from the combustion of fossil fuels which contain sulfur compounds (leading to 'acid rain' – see section 13)
 - oxides of nitrogen from car exhausts
- State the adverse effect of common pollutants on buildings and on health

- Describe the separation of oxygen and nitrogen from liquid air by fractional distillation
- Describe and explain the presence of oxides of nitrogen in car exhausts and their catalytic removal

- Describe methods of rust prevention, specifically paint and other coatings to exclude oxygen
- Describe the need for nitrogen-, phosphorus- and potassium-containing fertilisers
- Describe the displacement of ammonia from its salts
- State that carbon dioxide and methane are greenhouse gases and may contribute to climate change
- Describe the formation of carbon dioxide:
 - as a product of complete combustion of carboncontaining substances
 - as a product of respiration
 - as a product of the reaction between an acid and a carbonate
 - from the thermal decomposition of a carbonate
- State the sources of methane, including decomposition of vegetation and waste gases from digestion in animals

- Describe sacrificial protection in terms of the reactivity series of metals and galvanising as a method of rust prevention
- Describe the essential conditions for the manufacture of ammonia by the Haber process including the sources of the hydrogen and nitrogen, i.e. hydrocarbons or steam and air
- Describe the carbon cycle, in simple terms, to include the processes of combustion, respiration and photosynthesis

12. Sulfur

Supplement

- Name some sources of sulfur
- Name the use of sulfur in the manufacture of sulfuric acid
- Name the uses of sulfur dioxide as a bleach in the manufacture of wood pulp for paper and as a food preservative (by killing bacteria)
- Describe the manufacture of sulfuric acid by the Contact process, including essential conditions
- Describe the properties of dilute sulfuric acid as a typical acid

13. Carbonates

Core

- Describe the manufacture of lime (calcium oxide) from calcium carbonate (limestone) in terms of thermal decomposition
- Name some uses of lime and slaked lime as in treating acidic soil and neutralising acidic industrial waste products, e.g. flue gas desulfurisation
- Name the uses of calcium carbonate in the manufacture of iron and of cement

14. Organic chemistry

14.1 Names of compounds

Core

- Name and draw the structures of methane, ethane, ethene, ethanol, ethanoic acid and the products of the reactions stated in sections 14.4–14.6
- State the type of compound present, given a chemical name ending in -ane, -ene, -ol, or -oic acid, or a molecular structure

Supplement

 Name and draw the structures of the unbranched alkanes, alkenes (not cistrans), alcohols and acids containing up to four carbon atoms per molecule

14.2 Fuels

Core

- Name the fuels coal, natural gas and petroleum
- Name methane as the main constituent of natural gas
- Describe petroleum as a mixture of hydrocarbons and its separation into useful fractions by fractional distillation
- Name the uses of the fractions as:
 - refinery gas for bottled gas for heating and cooking
 - gasoline fraction for fuel (petrol) in cars
 - naphtha fraction for making chemicals
 - kerosene/paraffin fraction for jet fuel
 - diesel oil/gas oil for fuel in diesel engines
 - fuel oil fraction for fuel for ships and home heating systems
 - lubricating fraction for lubricants, waxes and polishes
 - bitumen for making roads

Supplement

- Describe the general characteristics of an homologous series
- Describe and identify structural isomerism

14.3 Homologous series

Core

 Describe the concept of homologous series as a 'family' of similar compounds with similar properties due to the presence of the same functional group

14.4 Alkanes

Core

- Describe the properties of alkanes (exemplified by methane) as being generally unreactive, except in terms of burning
- Describe the bonding in alkanes

Supplement

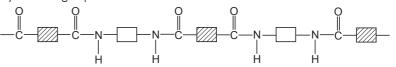
 Describe substitution reactions of alkanes with chlorine

14 E. Alliana	
14.5 Alkenes Core	Supplement
 Describe the manufacture of alkenes and of hydrogen by cracking Distinguish between saturated and unsaturated hydrocarbons from molecular structures by reaction with aqueous bromine Describe the formation of poly(ethene) as an example of addition polymerisation of monomer units 	Describe the properties of alkenes in terms of addition reactions with bromine, hydrogen and steam
14.6 Alcohols Core	
 Describe the formation of ethanol by fermentation and by the catalytic addition of steam to ethene Describe the properties of ethanol in terms of burning 	
Name the uses of ethanol as a solvent and as a fuel	
 14.7 Acids Core Describe the physical properties of aqueous ethanoic acid 	Describe the formation of ethanoic acid by the oxidation of ethanol by fermentation and with acidified potassium manganate(VII) Describe ethanoic acid as a typical weak acid Describe the reaction of ethanoic acid with ethanol to give an ester (ethyl ethanoate)
14.8 Macromolecules	Describe macromolecules in terms of large molecules built up from small units (monomers), different macromolecules having different units and/or different linkages

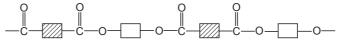
14.8 (a) Synthetic polymers

Supplement

- Name some typical uses of plastics and of man-made fibres
- Describe the pollution problems caused by non-biodegradable plastics
- Deduce the structure of the polymer product from a given alkene and vice versa
- Describe the formation of nylon (a polyamide) and Terylene
 (a polyester) by condensation polymerisation, the structure of
 nylon being represented as:



and the structure of Terylene as:



(Details of manufacture and mechanisms of these polymerisations are **not** required.)

14.8 (b) Natural macromolecules

- Name proteins, fats and carbohydrates as the main constituents of food
- Describe proteins as possessing the same (amide) linkages as nylon but with different units
- Describe the structure of proteins as:

- Describe the hydrolysis of proteins to amino acids (Structures and names are **not** required.)
- Describe fats as esters possessing the same linkage as *Terylene* but with different units
- Describe soap as a product of hydrolysis of fats
- Describe complex carbohydrates in terms of a large number of sugar units, considered as HO——OH, joined together by condensation polymerisation, e.g. —O——O——O——O—
- Describe the acid hydrolysis of complex carbohydrates (e.g. starch) to give simple sugars
- Describe the fermentation of simple sugars to produce ethanol (and carbon dioxide) (Candidates will **not** be expected to give the molecular formulae of sugars.)
- Describe, in outline, the usefulness of chromatography in separating and identifying the products of hydrolysis of carbohydrates and proteins

5. Practical assessment

Scientific subjects are, by their nature, experimental. So it is important that an assessment of a candidate's knowledge and understanding of Chemistry should contain a practical component (see Assessment Objective C).

Schools' circumstances (e.g. the availability of resources) differ greatly, so three alternative ways of examining the practical component are provided. The three alternatives are:

- Paper 4 Coursework (school-based assessment)
- Paper 5 Practical Test
- Paper 6 Alternative to Practical (written paper).

Whichever practical assessment route is chosen, the following points should be noted:

- the same assessment objectives apply
- the same practical skills are to be learned and developed
- the same benefits to theoretical understanding come from all practical work
- the same motivational effect, enthusiasm and enjoyment should be experienced
- the same sequence of practical activities is appropriate.

5.1 Paper 4: Coursework

Teachers may not undertake school-based assessment without the written approval of Cambridge. This will only be given to teachers who satisfy Cambridge requirements concerning moderation and they will have to undergo special training in assessment before entering candidates.

Cambridge offers schools in-service training in the form of courses held at intervals in Cambridge and elsewhere, and also via distance training manuals.

The experimental skills and abilities to be assessed are:

- C1 Using and organising techniques, apparatus and materials
- C2 Observing, measuring and recording
- C3 Handling experimental observations and data
- C4 Planning and evaluating investigations

The four skills carry equal weighting.

All assessments must be based on experimental work carried out by the candidates.

It is expected that the teaching and assessment of experimental skills and abilities will take place throughout the course.

Teachers must ensure that they can make available to Cambridge evidence of two assessments of each skill for each candidate. For skills C1 to C4 inclusive, information about the tasks set and how the marks were awarded will be required. In addition, for skills C2, C3 and C4, the candidate's written work will also be required.

The assessment scores finally recorded for each skill must represent the candidate's best performances.

For candidates who miss the assessment of a given skill through no fault of their own, for example because of illness, and who cannot be assessed on another occasion, Cambridge procedure for special consideration should be followed. However, candidates who for no good reason absent themselves from an assessment of a given skill should be given a mark of zero for that assessment.

Criteria for assessment of experimental skills and abilities

Each skill must be assessed on a six-point scale, level 6 being the highest level of achievement. Each of the skills is defined in terms of three levels of achievement at scores of 2, 4, and 6.

A score of 0 is available if there is no evidence of positive achievement for a skill.

For candidates who do not meet the criteria for a score of 2, a score of 1 is available if there is some evidence of positive achievement.

A score of 3 is available for candidates who go beyond the level defined for 2, but who do not meet fully the criteria for 4.

Similarly, a score of 5 is available for those who go beyond the level defined for 4, but do not meet fully the criteria for 6.

Score	Skill C1: Using and organising techniques, apparatus and materials
0	No evidence of positive achievement for this skill.
1	Some evidence of positive achievement, but the criteria for a score of 2 are not met.
2	Follows written, diagrammatic or oral instructions to perform a single practical operation. Uses familiar apparatus and materials adequately, needing reminders on points of safety.
3	Is beyond the level defined for 2, but does not meet fully the criteria for 4.
4	Follows written, diagrammatic or oral instructions to perform an experiment involving a series of step-by-step practical operations. Uses familiar apparatus, materials and techniques adequately and safely.
5	Is beyond the level defined for 4, but does not meet fully the criteria for 6.
6	Follows written, diagrammatic or oral instructions to perform an experiment involving a series of practical operations where there may be a need to modify or adjust one step in the light of the effect of a previous step. Uses familiar apparatus, materials and techniques safely, correctly and methodically.

Score	Skill C2: Observing, measuring and recording
0	No evidence of positive achievement for this skill.
1	Some evidence of positive achievement, but the criteria for a score of 2 are not met.
2	Makes observations or readings given detailed instructions. Records results in an appropriate manner given a detailed format.
3	Is beyond the level defined for 2, but does not meet fully the criteria for 4.
4	Makes relevant observations, measurements or estimates given an outline format or brief guidelines. Records results in an appropriate manner given an outline format.
5	Is beyond the level defined for 4, but does not meet fully the criteria for 6.
6	Makes relevant observations, measurements or estimates to a degree of accuracy appropriate to the instruments or techniques used. Records results in an appropriate manner given no format.

Score	Skill C3: Handling experimental observations and data
0	No evidence of positive achievement for this skill.
1	Some evidence of positive achievement, but the criteria for a score of 2 are not met.
2	Processes results in an appropriate manner given a detailed format. Draws an obvious qualitative conclusion from the results of an experiment.
3	Is beyond the level defined for 2, but does not meet fully the criteria for 4.
4	Processes results in an appropriate manner given an outline format. Recognises and comments on anomalous results. Draws qualitative conclusions which are consistent with obtained results and deduces patterns in data.
5	Is beyond the level defined for 4, but does not meet fully the criteria for 6.
6	Processes results in an appropriate manner given no format. Deals appropriately with anomalous or inconsistent results. Recognises and comments on possible sources of experimental error. Expresses conclusions as generalisations or patterns where appropriate.

Score	Skill C4: Planning and evaluating investigations
0	No evidence of positive achievement for this skill.
1	Some evidence of positive achievement, but the criteria for a score of 2 are not met.
2	Suggests a simple experimental strategy to investigate a given practical problem. Attempts 'trial and error' modification in the light of the experimental work carried out.
3	Is beyond the level defined for 2, but does not meet fully the criteria for 4.
4	Specifies a sequence of activities to investigate a given practical problem. In a situation where there are two variables, recognises the need to keep one of them constant while the other is being changed. Comments critically on the original plan, and implements appropriate changes in the light of the experimental work carried out.
5	Is beyond the level defined for 4, but does not meet fully the criteria for 6.
6	Analyses a practical problem systematically and produces a logical plan for an investigation. In a given situation, recognises that there are a number of variables and attempts to control them. Evaluates chosen procedures, suggests/implements modifications where appropriate and shows a systematic approach in dealing with unexpected results.

Guidance on candidate assessment

The following notes are designed to help teachers make valid and reliable assessments of the skills and abilities of their candidates.

- The assessments should be based on the principle of positive achievement: candidates should be given opportunities to demonstrate what they understand and can do.
- It is expected that candidates will have had opportunities to acquire a given skill before assessment takes place.
- It is not expected that all of the practical work undertaken by a candidate will be assessed.
- Assessments can be carried out at any time during the course. However, at whatever stage assessments are done, the standards applied must be those expected at the end of the course, as exemplified in the criteria for the skills.
- Assessments should normally be made by the person responsible for teaching the candidates.
- A given practical task is unlikely to provide opportunities for all aspects of the criteria at a given level for a particular skill to be satisfied; for example, there may not be any anomalous results (Skill C3). However, by using a range of practical work, teachers should ensure that opportunities are provided for all aspects of the criteria to be satisfied during the course.
- Extended experimental investigations are of great educational value. If such investigations are used for assessment purposes, teachers should make sure that the candidates have ample opportunity for displaying the skills and abilities required by the scheme of assessment.
- It is not necessary for all candidates within a teaching group, or within a Centre, to be assessed on exactly the same practical work, although teachers can use work that is undertaken by all of their candidates.
- When assessing group work, teachers must ensure that each candidate's individual contribution is assessed.
- Skill C1 might not generate a written product from the candidates; it will often be assessed by watching the candidates carrying out practical work.
- Skills C2, C3 and C4 will usually generate a written product from the candidates; this will provide evidence for moderation.
- Raw scores for individual practical assessments should be recorded on the Individual Candidate Record Card. The final, internally moderated total score should be recorded on the Coursework Assessment Summary Form (examples of both forms, plus the Sciences Experiment Form, are at the back of this syllabus).
- Raw scores for individual practical assessments may be given to candidates as part of the normal feedback from the teacher. The final, internally moderated, total score should **not** be given to the candidate.

Moderation

Internal moderation

When several teachers in a Centre are involved in internal assessment, arrangements must be made within the Centre for all candidates to be assessed to the same standard. It is essential that the marks for each skill assigned within different teaching groups (or classes) are moderated internally for the whole Centre entry. The Centre assessments will then be moderated externally by Cambridge.

External moderation

External moderation of internal assessment is carried out by Cambridge. Centres must submit candidates' internally assessed marks to Cambridge. The deadlines and methods for submitting internally assessed marks are in the *Cambridge Administrative Guide* available on our website.

Once it has received the marks, Cambridge will draw up a list of sample candidates whose work will be moderated (a further sample may also be requested), and will ask the Centre to send immediately every piece of work that has contributed towards these candidates' final marks. Individual Candidate Record Cards and Coursework Assessment Summary Forms must also be sent with the coursework. All remaining coursework and records should be kept by the Centre until results are published.

Ideally, Centres should use loose-leaf A4 file paper for practical written work, as this is cheaper to send by post. Original work is preferred for moderation, but authenticated photocopies can be sent if absolutely necessary.

Pieces of work for each skill should **not** be stapled together. Each piece of work should be clearly and securely labelled with:

- the skill being assessed
- the Centre number
- the candidate's name and number
- the title of the experiment
- a copy of the mark scheme used
- the mark awarded.

5.2 Paper 5: Practical Test

Candidates may be asked to carry out exercises involving:

- simple quantitative experiments involving the measurement of volumes
- rates (speeds) of reaction
- measurement of temperature based on a thermometer with 1 °C graduations
- problems of an investigatory nature, possibly including suitable organic compounds
- simple paper chromatography
- filtration
- identification of ions and gases as specified in the Core curriculum (the question papers will include notes on qualitative analysis for the use of candidates in the examination).

Candidates may be required to do the following:

- record readings from apparatus
- describe, explain or comment on experimental arrangements and techniques
- complete tables of data
- draw conclusions from observations and/or from information given
- interpret and evaluate observations and experimental data
- plot graphs and/or interpret graphical information
- identify sources of error and suggest possible improvements in procedures
- plan an investigation, including suggesting suitable techniques and apparatus.

Candidates will not be required to carry out weighing for the practical test.

Apparatus List

This list below details the apparatus expected to be generally available for examination purposes. The list is not exhaustive: in particular, items that are commonly regarded as standard equipment in a chemical laboratory (such as Bunsen burners or tripods) are not included. The number of items stated is for each candidate:

- one burette, 50 cm³
- one pipette, 25 cm³
- a pipette filler
- two conical flasks within the range 150 cm³ to 250 cm³
- a measuring cylinder, 50 cm³ or 25 cm³
- a filter funnel
- a beaker, squat form with lip, 250 cm³
- a thermometer, -10 °C to +110 °C at 1 °C graduations
- a polystyrene or other plastic beaker of approximate capacity 150 cm³
- clocks (or wall-clock) to measure to an accuracy of about 1s (where clocks are specified, candidates may
 use their own wristwatch if they prefer)
- wash bottle
- test-tubes (some of which should be Pyrex or hard glass), approximately 125 mm × 16 mm
- boiling tubes, approximately 150 mm × 25 mm
- stirring rod.

5.3 Paper 6: Alternative to Practical

This paper is designed to test candidates' familiarity with laboratory practical procedure.

Questions may be set from the following experimental contexts:

- simple quantitative experiments involving the measurement of volumes
- rates (speeds) of reaction
- measurement of temperature based on a thermometer with 1 °C graduations
- problems of an investigatory nature, possibly including suitable organic compounds
- simple paper chromatography
- filtration
- identification of ions and gases as specified in the Core curriculum.

Questions may be set requiring candidates to do the following:

- record readings from diagrams of apparatus
- · describe, explain or comment on experimental arrangements and techniques
- complete tables of data
- draw conclusions from information given
- interpret and evaluate observations and experimental data
- describe tests for gases and ions, and/or draw conclusions from such tests
- plot graphs and/or interpret graphical information
- identify sources of error and suggest possible improvements in procedures
- plan an investigation, including suggesting suitable techniques and apparatus.

6. Appendix A

6.1 Grade descriptions

The scheme of assessment is intended to encourage positive achievement by all candidates.

Grade A	Candidate must show mastery of the Core curriculum and the Extended curriculum
A Grade A candidate will be able to:	 relate facts to principles and theories and vice versa state why particular techniques are preferred for a procedure or operation select and collate information from a number of sources and present it in a clear, logical form solve problems in situations which may involve a wide range of variables process data from a number of sources to identify any patterns or trends generate a hypothesis to explain facts, or find facts to support a hypothesis
Grade C	Candidate must show mastery of the Core curriculum plus some ability to answer questions which are pitched at a higher level
A Grade C candidate will be able to:	 link facts to situations not specified in the syllabus describe the correct procedure(s) for a multi-stage operation select a range of information from a given source and present it in a clear, logical form identify patterns or trends in given information solve a problem involving more than one step, but with a limited range of variables generate a hypothesis to explain a given set of facts or data
Grade F	Candidate must show competence in answering questions based on the Core curriculum
A Grade F candidate will be able to:	 recall facts contained in the syllabus indicate the correct procedure for a single operation select and present a single piece of information from a given source solve a problem involving one step, or more than one step if structured help is given identify a pattern or trend where only minor manipulation of data is needed recognise which of two given hypotheses explains a set of facts or data

The Periodic Table of the Elements

The Periodic Table of the Elements																	
Group																	
	Ш											III	IV	V	VI	VII	0
	•						1					•		•	'		4
							н										He
							Hydrogen										Helium
							1										2
7	9]						_				11	12	14	16	19	20
Li	Be											В	С	N	0	F	Ne
Lithium	Beryllium											Boron	Carbon	Nitrogen	Oxygen	Fluorine	Neon
3	4]										5	6	7	8	9	10
23	24											27	28	31	32	35.5	40
Na	Mg											Αl	Si	P	S	C1	Ar
Sodium	Magnesium											Aluminium	Silicon	Phosphorus	Sulfur	Chlorine	Argon
11	12											13	14	15	16	17	18
39	40	45	48	51	52	55	56	59	59	64	65	70	73	75	79	80	84
K	Ca	Sc	Ti	V	Cr	Mn	Fe	Co	Ni	Cu	Zn	Ga	Ge	As	Se	Br	Kr
Potassium	Calcium	Scandium	Titanium	Vanadium	Chromium	Manganese	Iron	Cobalt	Nickel	Copper	Zinc	Gallium	Germanium	Arsenic	Selenium	Bromine	Krypton
19	20		22	23	24	25	26	27	28	29	30	31	32	33	34	35	36
85	88	89	91	93	96		101	103	106	108	112	115	119	122	128	127	131
Rb	Sr	Y	Zr	Nb	Мо	Tc	Ru	Rh	Pd	Ag	Cd	In	Sn	Sb	Te	I	Xe
Rubidium	Strontium	Yttrium	Zirconium	Niobium	Molybdenum	Technetium	Ruthenium	Rhodium	Palladium	Silver	Cadmium	Indium	Tin	Antimony	Tellurium	lodine	Xenon
37	38		40	41	42	43	44	45	46	47	48	49	50	51	52	53	54
133	137	139	178	181	184	186	190	192	195	197	201	204	207	209			
Cs	Ba	La	Hf	Ta	W	Re	Os	Ir	Pt	Au	Hg	T1	Pb	Bi	Po	At	Rn
Caesium	Barium	Lanthanum	Hafnium	Tantalum	Tungsten	Rhenium	Osmium	Iridium	Platinum	Gold	Mercury	Thallium	Lead	Bismuth	Polonium	Astatine	Radon
55	56		72	73	74	75	76	77	78	79	80	81	82	83	84	85	86
	226	227															
Fr	Ra	Ac															

^{*58-71} Lanthanoid series

Francium

			140	141	144		130	132	137	155	103	103	107	103	1/3	175	1
			Ce	Pr	Nd	Pm	Sm	Eu	Gd	Tb	Dy	Ho	Er	Tm	Yb	Lu	
			Cerium	Praseodymium	Neodymium	Promethium	Samarium	Europium	Gadolinium	Terbium	Dysprosium	Holmium	Erbium	Thulium	Ytterbium	Lutetium	
			58	59	60	61	62	63	64	65	66	67	68	69	70	71	
Key	а	a = relative atomic mass	232		238												
	X	X = atomic symbol	Th Thorium	Pa Protactinium	U Uranium	Np Neptunium	Pu Plutonium	Am Americium	Cm Curium	Bk Berkelium	Cf Californium	Es Einsteinium	Fm Fermium	Md Mendelevium	No Nobelium	Lr Lawrencium	
	b	b = proton (atomic) number	90	91	92	93	94	95	96	97	98	99	100	101	102	103	

The volume of one mole of any gas is 24 dm³ at room temperature and pressure (r.t.p.).

^{†90-103} Actinoid series

6.3 Notes for use in qualitative analysis

Tests for anions

anion	test	test result
carbonate (CO ₃ ²⁻)	add dilute acid	effervescence, carbon dioxide produced
chloride (Cl^-) [in solution]	acidify with dilute nitric acid, then add aqueous silver nitrate	white ppt.
iodide (I ⁻) [in solution]	acidify with dilute nitric acid, then add aqueous silver nitrate	yellow ppt.
nitrate (NO ₃ ⁻) [in solution]	add aqueous sodium hydroxide, then aluminium foil; warm carefully	ammonia produced
sulfate (SO ₄ ²⁻) [in solution]	acidify, then add aqueous barium nitrate	white ppt.

Tests for aqueous cations

cation	effect of aqueous sodium hydroxide	effect of aqueous ammonia
aluminium (Al³+)	white ppt., soluble in excess giving a colourless solution	white ppt., insoluble in excess
ammonium (NH ₄ +)	ammonia produced on warming	-
calcium (Ca ²⁺)	white ppt., insoluble in excess	no ppt. or very slight white ppt.
copper (Cu ²⁺)	light blue ppt., insoluble in excess	light blue ppt., soluble in excess, giving a dark blue solution
iron(II) (Fe ²⁺)	green ppt., insoluble in excess	green ppt., insoluble in excess
iron(III) (Fe ³⁺)	red-brown ppt., insoluble in excess	red-brown ppt., insoluble in excess
zinc (Zn ²⁺)	white ppt., soluble in excess, giving a colourless solution	white ppt., soluble in excess, giving a colourless solution

Tests for gases

gas	test and test result
ammonia (NH ₃)	turns damp red litmus paper blue
carbon dioxide (CO ₂)	turns limewater milky
chlorine (Cl ₂)	bleaches damp litmus paper
hydrogen (H ₂)	'pops' with a lighted splint
oxygen (O ₂)	relights a glowing splint

Safety in the laboratory

Responsibility for safety matters rests with Centres. Further information can be found in the following UK associations, websites, publications and regulations.

Associations

CLEAPSS is an advisory service providing support in practical science and technology, primarily for UK schools. International schools and post-16 colleges can apply for associate membership which includes access to the CLEAPSS publications listed below.

http://www.cleapss.org.uk

Websites

http://www.chemsoc.org/networks/learnnet/Safety.htm http://www.ncbe.reading.ac.uk/NCBE/SAFETY/menu.html http://www.microbiologyonline.org.uk/safety.html

Publications

Safeguards in the School Laboratory, ASE, 11th Edition, 2006 Topics in Safety, ASE, 3rd Edition, 2001 CLEAPSS Laboratory Handbook, updated 2005 (available to CLEAPSS members only) CLEAPSS Hazcards, 2005 update of 1995 edition (available to CLEAPSS members only) Safety in Science Education, DfES, HMSO, 1996 Hazardous Chemicals Manual, SSERC, 1997 Hazardous Chemicals. An interactive manual for science education, SSERC, 2002 (CD)

UK Regulations

Control of Substances Hazardous to Health Regulations (COSHH) 2002 http://www.opsi.gov.uk/SI/si2002/20022677.htm, a brief guide may be found at http://www.hse.gov.uk/pubns/indg136.pdf

6.5 Glossary of terms used in science papers

The glossary (which is relevant only to Science subjects) will prove helpful to candidates as a guide, but it is neither exhaustive nor definitive. The glossary has been deliberately kept brief, not only with respect to the number of terms included, but also to the descriptions of their meanings. Candidates should appreciate that the meaning of a term must depend, in part, on its context.

- 1. *Define* (the term(s)...) is intended literally, only a formal statement or equivalent paraphrase being required.
- 2. What do you understand by/What is meant by (the term(s)...) normally implies that a definition should be given, together with some relevant comment on the significance or context of the term(s) concerned, especially where two or more terms are included in the question. The amount of supplementary comment intended should be interpreted in the light of the indicated mark value.
- 3. *State* implies a concise answer with little or no supporting argument (e.g. a numerical answer that can readily be obtained 'by inspection').
- 4. *List* requires a number of points, generally each of one word, with no elaboration. Where a given number of points is specified this should not be exceeded.
- 5. Explain may imply reasoning or some reference to theory, depending on the context.
- 6. Describe requires the candidate to state in words (using diagrams where appropriate) the main points of the topic. It is often used with reference either to particular phenomena or to particular experiments. In the former instance, the term usually implies that the answer should include reference to (visual) observations associated with the phenomena.
 - In other contexts, *describe* should be interpreted more generally (i.e. the candidate has greater discretion about the nature and the organisation of the material to be included in the answer). *Describe* and explain may be coupled, as may *state* and explain.
- 7. Discuss requires the candidate to give a critical account of the points involved in the topic.
- 8. Outline implies brevity (i.e. restricting the answer to giving essentials).
- 9. *Predict* implies that the candidate is not expected to produce the required answer by recall but by making a logical connection between other pieces of information. Such information may be wholly given in the question or may depend on answers extracted in an earlier part of the question.

 Predict also implies a concise answer with no supporting statement required.
- 10. *Deduce* is used in a similar way to *predict* except that some supporting statement is required, e.g. reference to a law or principle, or the necessary reasoning is to be included in the answer.
- 11. Suggest is used in two main contexts, i.e. either to imply that there is no unique answer (e.g. in Chemistry, two or more substances may satisfy the given conditions describing an 'unknown'), or to imply that candidates are expected to apply their general knowledge of the subject to a 'novel' situation, one that may be formally 'not in the syllabus' many data response and problem solving questions are of this type.
- 12. Find is a general term that may variously be interpreted as calculate, measure, determine, etc.
- 13. *Calculate* is used when a numerical answer is required. In general, working should be shown, especially where two or more steps are involved.
- 14. *Measure* implies that the quantity concerned can be directly obtained from a suitable measuring instrument (e.g. length, using a rule, or mass, using a balance).
- 15. Determine often implies that the quantity concerned cannot be measured directly but is obtained by calculation, substituting measured or known values of other quantities into a standard formula e.g. relative molecular mass.

- 16. Estimate implies a reasoned order of magnitude statement or calculation of the quantity concerned, making such simplifying assumptions as may be necessary about points of principle and about the values of quantities not otherwise included in the question.
- 17. Sketch, when applied to graph work, implies that the shape and/or position of the curve need only be qualitatively correct, **but** candidates should be aware that, depending on the context, some quantitative aspects may be looked for (e.g. passing through the origin, having an intercept).
 - In diagrams, *sketch* implies that simple, freehand drawing is acceptable; nevertheless, care should be taken over proportions and the clear exposition of important details.

6.6 Mathematical requirements

Calculators may be used in all parts of the examination.

Candidates should be able to:

- add, subtract, multiply and divide
- use averages, decimals, fractions, percentages, ratios and reciprocals
- recognise and use standard notation
- use direct and inverse proportion
- use positive, whole number indices
- draw charts and graphs from given data
- interpret charts and graphs
- select suitable scales and axes for graphs
- make approximate evaluations of numerical expressions
- recognise and use the relationship between length, surface area and volume and their units on metric scales
- use usual mathematical instruments (ruler, compasses, protractor, set square)
- understand the meaning of angle, curve, circle, radius, diameter, square, parallelogram, rectangle and diagonal
- solve equations of the form x = yz for any one term when the other two are known.

6.7 Forms

This section contains copies of the following forms, together with instructions on how to complete them.

Sciences Experiment Form Individual Candidate Record Card

Coursework Assessment Summary Form

SCIENCES Experiment Form IGCSE 2014

Please read the instructions printed overleaf.

Centre number						Centre name	
Syllabus code		0	6	2	0	Syllabus title	Chemistry
Component number		(0	4	4	Component title	Coursework
June/November	2	0		1	4		

Experiment	Experiment	Skill(s)
number		assessed

UNIVERSITY of CAMBRIDGE International Examinations

IGCSE/CHEMISTRY/CW/EX/

WMS627

Instructions for completing Sciences Experiment Form

- 1. Complete the information at the head of the form.
- 2. Use a separate form for each Syllabus.
- 3. Give a brief description of each of the experiments your students performed for assessment in the Cambridge IGCSE Syllabus indicated. Use additional sheets as necessary.
- 4. Copies of the experiment forms and the corresponding worksheets/instructions and marking schemes will be required for each assessed task sampled, for each of Skills C1 to C4 inclusive.

UNIVERSITY of CAMBRIDGE International Examinations

WMS627

IGCSE/CHEMISTRY/CW/EX/

SCIENCES Individual Candidate Record Card IGCSE 2014

Please read the instructions printed on the previous page and the General Coursework Regulations before completing this form.

Centre number					Centre name					June/November		2	0	1	4
Candidate number					Candidate name					Teaching group/set	t				
Syllabus code	0	6	2	0	Syllabus title	CHEMISTRY Component number 0 4		Component title	COI	URS	EW	ORK	,		

Date of assessment	Experiment number from Sciences Experiment Form		at least twic marks for Max 6 each	each skill		Relevant comments (for example, if help was given)
		C1	C2	C3	C4		
Marks to b	pe transferred to					TOTAL	
Coursework Asse	ssment Summary Form	(max 12)	(max 12)	(max 12)	(max 12)	(max 48)	



Instructions for completing Individual Candidate Record Cards

- 1. Complete the information at the head of the form.
- 2. Mark each item of Coursework for each candidate according to instructions given in the Syllabus and Training Manual.
- 3. Enter marks and total marks in the appropriate spaces. Complete any other sections of the form required.
- 4. Ensure that the addition of marks is independently checked.
- 5. It is essential that the marks of candidates from different teaching groups within each Centre are moderated internally. This means that the marks awarded to all candidates within a Centre must be brought to a common standard by the teacher responsible for co-ordinating the internal assessment (i.e. the internal moderator), and a single valid and reliable set of marks should be produced which reflects the relative attainment of all the candidates in the Coursework component at the Centre.
- 6. Transfer the marks to the Coursework Assessment Summary Form in accordance with the instructions given on that document.
- 7. Retain all Individual Candidate Record Cards and Coursework **which will be required for external moderation**. The deadlines and methods for submitting internally assessed marks are in the *Cambridge Administrative Guide* available on our website.

Note: These Record Cards are to be used by teachers only for students who have undertaken Coursework as part of their Cambridge IGCSE.

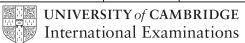


SCIENCES Coursework Assessment Summary Form IGCSE 2014

COURSEWOR	С	onent title	i						me	Centre nar						ber	Centre num
			Comp	4	0	onent number	TRY Comp	СНЕМІ	itle	Syllabus ti	0	2	6	0		de	Syllabus cod
Internally moderated n (max 48)		Total mark	4 (12)	C ₄	(C3 (max 12)	C2 (max 12)	C1 ax 12)	(m	Teaching Iroup/set					Э	Candidate name	Candidate number
-	_																

Name of teacher completing this form	Signature	Date
Name of internal moderator	Signature	Date

WMS626



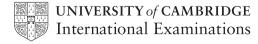
IGCSE/CHEMISTRY/CW/S/

A. Instructions for completing Coursework Assessment Summary Forms

- 1. Complete the information at the head of the form.
- 2. List the candidates in an order which will allow ease of transfer of information to a computer-printed Coursework mark sheet MS1 at a later stage (i.e. in candidate index number order, where this is known; see item B.1 below). Show the teaching group or set for each candidate. The initials of the teacher may be used to indicate group or set.
- 3. Transfer each candidate's marks from his or her Individual Candidate Record Card to this form as follows:
 - (a) Where there are columns for individual skills or assignments, enter the marks initially awarded (i.e. before internal moderation took place).
 - (b) In the column headed 'Total Mark', enter the total mark awarded before internal moderation took place.
 - (c) In the column headed 'Internally Moderated Mark', enter the total mark awarded after internal moderation took place.
- 4. Both the teacher completing the form and the internal moderator (or moderators) should check the form and complete and sign the bottom portion.

B. Procedures for external moderation

- 1. University of Cambridge International Examinations sends a computer-printed Coursework mark sheet MS1 to each Centre (in late March for the June examination and in early October for the November examination) showing the names and index numbers of each candidate. Transfer the total internally moderated mark for each candidate from the Coursework Assessment Summary Form to the computer-printed Coursework mark sheet MS1.
- 2. The top copy of the computer-printed Coursework mark sheet MS1 must be despatched in the specially provided envelope. The deadlines and methods for submitting internally assessed marks are in the *Cambridge Administrative Guide* available on our website.
- 3. Cambridge will select a list of candidates whose work is required for external moderation. As soon as this list is received, send candidates' work, with the corresponding Individual Candidate Record Cards, this summary form and the second copy of MS1, to Cambridge.
- 4. Experiment Forms, Work Sheets and Marking Schemes must be included for each task **that has contributed to the final mark of these candidates**.
- 5. Photocopies of the samples may be sent **but** candidates' original work, with marks and comments from the teacher, is preferred.
- 6. (a) The pieces of work for each skill should **not** be stapled together, nor should individual sheets be enclosed in plastic wallets.
 - (b) Each piece of work should be clearly labelled with the skill being assessed, Centre name, candidate name and index number and the mark awarded. For each task, supply the information requested in B.4 above.
- 7. Cambridge reserves the right to ask for further samples of Coursework.



7. Appendix B: Additional information

Guided learning hours

Cambridge IGCSE syllabuses are designed on the assumption that candidates have about 130 guided learning hours per subject over the duration of the course. ('Guided learning hours' include direct teaching and any other supervised or directed study time. They do not include private study by the candidate.)

However, this figure is for guidance only, and the number of hours required may vary according to local curricular practice and the candidates' prior experience of the subject.

Recommended prior learning

We recommend that candidates who are beginning this course should have previously studied a science curriculum such as that of the Cambridge Lower Secondary Programme or equivalent national educational frameworks. Candidates should also have adequate mathematical skills for the content contained in this syllabus.

Progression

Cambridge IGCSE Certificates are general qualifications that enable candidates to progress either directly to employment, or to proceed to further qualifications.

Candidates who are awarded grades C to A* in Cambridge IGCSE Chemistry are well prepared to follow courses leading to Cambridge International AS and A Level Chemistry, or the equivalent.

Component codes

Because of local variations, in some cases component codes will be different in instructions about making entries for examinations and timetables from those printed in this syllabus, but the component names will be unchanged to make identification straightforward.

Grading and reporting

Cambridge IGCSE results are shown by one of the grades A*, A, B, C, D, E, F or G indicating the standard achieved, Grade A* being the highest and Grade G the lowest. 'Ungraded' indicates that the candidate's performance fell short of the standard required for Grade G. 'Ungraded' will be reported on the statement of results but not on the certificate.

Percentage uniform marks are also provided on each candidate's statement of results to supplement their grade for a syllabus. They are determined in this way:

- A candidate who obtains...
 - ... the minimum mark necessary for a Grade A* obtains a percentage uniform mark of 90%.
 - ... the minimum mark necessary for a Grade A obtains a percentage uniform mark of 80%.
 - ... the minimum mark necessary for a Grade B obtains a percentage uniform mark of 70%.
 - ... the minimum mark necessary for a Grade C obtains a percentage uniform mark of 60%.
 - ... the minimum mark necessary for a Grade D obtains a percentage uniform mark of 50%.
 - ... the minimum mark necessary for a Grade E obtains a percentage uniform mark of 40%.
 - ... the minimum mark necessary for a Grade F obtains a percentage uniform mark of 30%.

- ... the minimum mark necessary for a Grade G obtains a percentage uniform mark of 20%.
- ... no marks receives a percentage uniform mark of 0%.

Candidates whose mark is none of the above receive a percentage mark in between those stated, according to the position of their mark in relation to the grade 'thresholds' (i.e. the minimum mark for obtaining a grade). For example, a candidate whose mark is halfway between the minimum for a Grade C and the minimum for a Grade D (and whose grade is therefore D) receives a percentage uniform mark of 55%.

The percentage uniform mark is stated at syllabus level only. It is not the same as the 'raw' mark obtained by the candidate, since it depends on the position of the grade thresholds (which may vary from one series to another and from one subject to another) and it has been turned into a percentage.

Access

Reasonable adjustments are made for disabled candidates in order to enable them to access the assessments and to demonstrate what they know and what they can do. For this reason, very few candidates will have a complete barrier to the assessment. Information on reasonable adjustments is found in the *Cambridge Handbook* which can be downloaded from the website **www.cie.org.uk**

Candidates who are unable to access part of the assessment, even after exploring all possibilities through reasonable adjustments, may still be able to receive an award based on the parts of the assessment they have taken.

Support and resources

Copies of syllabuses, the most recent question papers and Principal Examiners' reports for teachers are on the Syllabus and Support Materials CD-ROM, which we send to all Cambridge International Schools. They are also on our public website – go to **www.cie.org.uk/igcse**. Click the **Subjects** tab and choose your subject. For resources, click 'Resource List'.

You can use the 'Filter by' list to show all resources or only resources categorised as 'Endorsed by Cambridge'. Endorsed resources are written to align closely with the syllabus they support. They have been through a detailed quality-assurance process. As new resources are published, we review them against the syllabus and publish their details on the relevant resource list section of the website.

Additional syllabus-specific support is available from our secure Teacher Support website http://teachers.cie.org.uk which is available to teachers at registered Cambridge schools. It provides past question papers and examiner reports on previous examinations, as well as any extra resources such as schemes of work or examples of candidate responses. You can also find a range of subject communities on the Teacher Support website, where Cambridge teachers can share their own materials and join discussion groups.

8. Appendix C: Additional information – Cambridge International Level 1/Level 2 Certificates

Prior learning

Candidates in England who are beginning this course should normally have followed the Key Stage 3 programme of study within the National Curriculum for England.

Other candidates beginning this course should have achieved an equivalent level of general education.

NQF Level

This qualification is approved by Ofqual, the regulatory authority for England, as part of the National Qualifications Framework as a Cambridge International Level 1/Level 2 Certificate.

Candidates who gain grades G to D will have achieved an award at Level 1 of the National Qualifications Framework. Candidates who gain grades C to A* will have achieved an award at Level 2 of the National Qualifications Framework.

Progression

Cambridge International Level 1/Level 2 Certificates are general qualifications that enable candidates to progress either directly to employment, or to proceed to further qualifications.

This syllabus provides a foundation for further study at levels 2 and 3 in the National Qualifications Framework, including GCSE, Cambridge International AS and A Level GCE, and Cambridge Pre-U qualifications.

Candidates who are awarded grades C to A* are well prepared to follow courses leading to Level 3 AS and A Level GCE Chemistry, Cambridge Pre-U Chemistry, IB Certificates in Chemistry or the Cambridge International AS and A Level Chemistry.

Guided learning hours

The number of guided learning hours required for this course is 130.

Guided learning hours are used to calculate the funding for courses in state schools in England, Wales and Northern Ireland. Outside England, Wales and Northern Ireland, the number of guided learning hours should not be equated to the total number of hours required by candidates to follow the course as the definition makes assumptions about prior learning and does not include some types of learning time.

Overlapping qualifications

Centres in England, Wales and Northern Ireland should be aware that every syllabus is assigned to a national classification code indicating the subject area to which it belongs. Candidates who enter for more than one qualification with the same classification code will have only one grade (the highest) counted for the purpose of the school and college performance tables. Candidates should seek advice from their school on prohibited combinations.

Spiritual, ethical, social, legislative, economic and cultural issues

The syllabus provides a number of areas in which candidates may appreciate the moral, social, ethical, economic and cultural issues surrounding chemical industry, both on a local and on a global scale. It is expected that candidates will gain a deeper appreciation and understanding of the atomic and molecular workings of the world around them.

While gaining experience of practical skills, candidates have the opportunity to develop their ability to work as a team, where appropriate, and to value the contribution of others' ideas.

Sustainable development, health and safety considerations and international developments

This syllabus offers opportunities to develop ideas on sustainable development and environmental issues, health and safety, and the international dimension.

Sustainable development and environmental issues

Aspects of environmental education and sustainable development occur in relation to reducing the impact of chemical industry on the environment and improving efficiency of synthesis.

Aspects of environmental education and sustainable development are covered in topics 6.2, 7.2, 10.3, 11, 13, 14.2, 14.8(a).

Health and safety

The following health and safety issues feature in this syllabus:

- candidates are required to adhere to good health and safety practice in the laboratory
- issues associated with the impact of electricity generation and chemical industry on the environment.

Health and safety issues are covered in topics 6.2, 7.1, 11, 14.2.

• The international dimension

There are opportunities in this syllabus to investigate local, national and international contributions to the subject field, and to appreciate the global significance of chemistry.

For example, fuel cells (topic 6.2), industrial processes (topics 10.3(a), 11 and 14.5), polymer chemistry (topic 14.8(a)), and environmental chemistry (topic 13).

Avoidance of bias

Cambridge has taken great care in the preparation of this syllabus and assessment materials to avoid bias of any kind.

Language

This syllabus and the associated assessment materials are available in English only.

Access

Reasonable adjustments are made for disabled candidates in order to enable them to access the assessments and to demonstrate what they know and what they can do. For this reason, very few candidates will have a complete barrier to the assessment. Information on reasonable adjustments is found in the *Cambridge Handbook* which can be downloaded from the website **www.cie.org.uk**

Candidates who are unable to access part of the assessment, even after exploring all possibilities through reasonable adjustments, may still be able to receive an award based on the parts of the assessment they have taken.

Key Skills

The development of the Key Skills of application of number, communication, and information technology, along with the wider Key Skills of improving your own learning and performance, working with others and problem solving can enhance teaching and learning strategies and motivate candidates towards learning independently.

This syllabus will provide opportunities to develop the following Key Skills of

- · application of number
- communication
- information technology
- improving own learning and performance
- working with others
- problem solving.

The separately certificated Key Skills qualification recognises achievement in

- application of number
- communication
- information technology.

Further information on Key Skills can be found on the Ofqual website (www.ofqual.gov.uk).

Support and resources

Copies of syllabuses, the most recent question papers and Principal Examiners' reports for teachers are on the Syllabus and Support Materials CD-ROM, which we send to all Cambridge International Schools. They are also on our public website – go to **www.cie.org.uk/igcse**. Click the **Subjects** tab and choose your subject. For resources, click 'Resource List'.

You can use the 'Filter by' list to show all resources or only resources categorised as 'Endorsed by Cambridge'. Endorsed resources are written to align closely with the syllabus they support. They have been through a detailed quality-assurance process. As new resources are published, we review them against the syllabus and publish their details on the relevant resource list section of the website.

Additional syllabus-specific support is available from our secure Teacher Support website **http://teachers.cie.org.uk** which is available to teachers at registered Cambridge schools. It provides past question papers and examiner reports on previous examinations, as well as any extra resources such as schemes of work or examples of candidate responses. You can also find a range of subject communities on the Teacher Support website, where Cambridge teachers can share their own materials and join discussion groups.

University of Cambridge International Examinations 1 Hills Road, Cambridge, CB1 2EU, United Kingdom Tel: +44 (0)1223 553554 Fax: +44 (0)1223 553558 Email: international@cie.org.uk www.cie.org.uk

© University of Cambridge International Examinations 2011

® IGCSE is the registered trademark of University of Cambridge International Examinations



